## Prototyping


These are my first concepts that I came up with, these are followed by countless testing and refining until the final model.




## **Paper Prototype**

- 1. Create an account.
- 2. Create a profile.
- 3. Find a tour for a certain date.
- 4. Adjust the price range to \$30 max.
- 5. Look at the details of the first tour on the list that is the best match for you.
- 6. Now look at the list of tour guides instead of tours and details of a guide.
- 7. Look at all the map where all the tours are located.
- 8. Pick a tour and look through the pictures.
- 9. Now look at the tour guide that is hosting the tour

- 10. Look at all the tours the guide is offering.
- 11. Send a message to the guide.
- 12. Book the tour
- 13. There was an error in your info, try again.
- 14. Now everything is good confirm your booking.
- 15. Log out of your account.
- 16. Log back in
- 17. Go to your account
- 18. Click on an upcoming tour





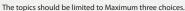


## **Findings**









There should be a definition appearing when hovering over the topics.

The MAP Page should have a preview of the tours when clicked on.

There should be a easier access to the home page.

The pages need to be less busy.

The list of tours doesn't need another preview befor the tour info page.



- -That app is meant to be simple and easy to use, there is too many options and functions you get confused
- The tours should have the option to be sorted out by (price, rating not topics)
- The tours can be shared with others not just you and the tour guide